

Creating a Michigan Registry Account

Go to www.miregistry.org	
mireç	Crete an Account Login
	our resources and frequently asked questions. Thenk you for your patience.
search for training	individuals
Find Troining Please search here to schedule a training during the month of March 2018 only. <u>https://stage.workifepystems.com/training/4</u>	
If you are searching for training taking place April 1, 2018 or later, please click the button above.	

- 1. Click CREATE AN ACCOUNT.
- 2. Please note that the MiRegistry system requires a unique email to create an account. To complete the registration process, you will need to log in to your email account.



Create Your Account-Part 1

Create Your Insight Account for the Michigan Registry

The Michigan Registry has partnered with Insight Secure Identity to ensure you and your data are protected with the latest in online security measures.

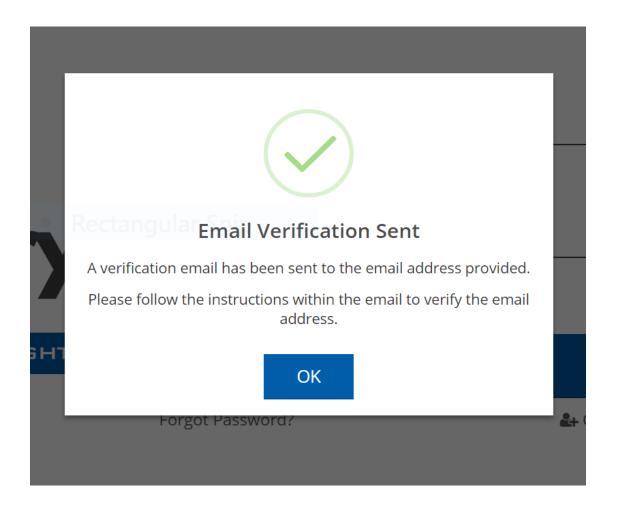
Please enter the required info below to being creating your secure Insight account.

	First Name
	Enter First Name
	Middle Name
	Middle Name
	Enter Middle Name
	Last Name
	Enter Last Name
	Email Address
	Enter Email Address
	Create Account
reating an Insight account g	ives you access to the full suite of tools offered within the Registry, including:
Professional Profile	
 Program Profile 	
 Professional Developm 	nent Tools
And much more	

- 1. Enter your information in the fields.
- 2. Click CREATE ACCOUNT.
- 3. Please note that the MiRegistry requires a unique email to create an account.



Email Verification



1. A verification email has been sent to the email address provided. Please log in to your email account to verify the email address.



Check Your Email

noreply@newworldnow.com

Insight Account Confirmation -

Insight Account V	erification
A new Insight Secure Iden user.	ntity Account has been requested for the following
Jenny Johnson	registrymichigan+jennyjohnson@ gmail.com
Please click the "Verify Ad Identity Account setup.	ccount" button below to verify your Insight Secure
	Verify Account

- 1. You will receive an email from <u>noreply@newworldnow.com</u> titled 'Insight Account Confirmation' as the subject. Please check your Spam and Junk folders if you don't see it in your inbox.
- 2. Click VERIFY ACCOUNT.



Email verification

■Create Password

Please enter a password to complete your Insight Secure Identity Account setup.

New Password	
New Password	
A The Password field is required.	
Re-enter New Password	
Re-enter New Password	
Save Password	

Password Requirements

Valid passwords must consist of the following:

- Minimum of 7 characters
- At least one capital letter
- At least one number

Special characters such as '&' or '!' are encouraged but not required.

- 1. Create your password.
- 2. Click SAVE PASSWORD.



Create Your Account-Part 2

miregistry		🔊 Log in
	ingular Shi ^{ll} Email address	
miregistry	Password	
	Remember me	
Powered by 🌘 IN SIGHT		+) Login
	Forgot Password?	🛃 Create Account

- 1. Enter your email and password.
- 2. Click LOGIN.



Welcome to Michigan Registry

Please follow these instructions to create your individual profile. You must have an individual profile

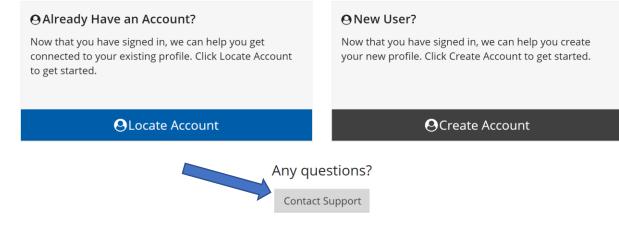
to:

Sign in to Michigan Registry

- Register for training
- Log and track professional development

Receive recognition for your achievements

And more!



- 1. Click CREATE ACCOUNT.
- 2. Click CONTACT SUPPORT for assistance if needed.



Registry Look Up



Why Do I Need to Enter This First?

You may have a profile in the system. Please fill out this form so that we can see if your profile exists. The system will use your birth date and last five digits of your social security to find your profile. We store this information on your profile and will use it to verify your identity if you need to contact us.

If no existing profiles are found, you will automatically continue onto new profile setup.

First Name	_
Pamela	
	_
Last Name	_
Test	
	ind in the second secon
Email Address	_
registrymichigan+pamtest@gmail.com	
	_
Primary Phone	_
Required	_
Date of Birth	
Enter Date of Birth	7
Required	
Last 5 Digits of SSN	
Enter Last 5 Digits of SSN	
Required	
Next >	

1. Enter the required information and click **NEXT**.



Registry Look Up

2 Step Profile	e Information
	nation you provided. Please enter the following to begin the ent Registry online application process.
First Name	Middle Name
Pamela	
Last Name	Email Address
Test	registrymichigan+pamtest@gmail.com
Date of Birth	Last 5 Digits of SSN
05/04/1981	65123
Why can't I change my information?	

Your name and email address are used to identify your Identity account. You can change your name and email address after completing profile setup.

Dianco optor any prior	last names used on emi	aloum on tor adjugation	records that may	the added to t	your profile
Please enter any prior	last names used on emi	noviment of equivation	i recorus inal may	/ DE AQQEQ TO 1	vour brome.
riedbe enter any prior	last names used on em	sieginenie en eaacacien	eeorab enacima	ne daded to	,

Enter Previous Last Name/Maiden Name

1. For individuals new to MiRegistry, the system will note that an online application was not found- this is correct.



Mailing Address	This is a Business Address
Address	Apt/Suite #
Enter Address	Enter Apt/Suite #
Zip	Required City
Enter Zip Code	Enter City
Required State	County
MI	Enter County
	Required

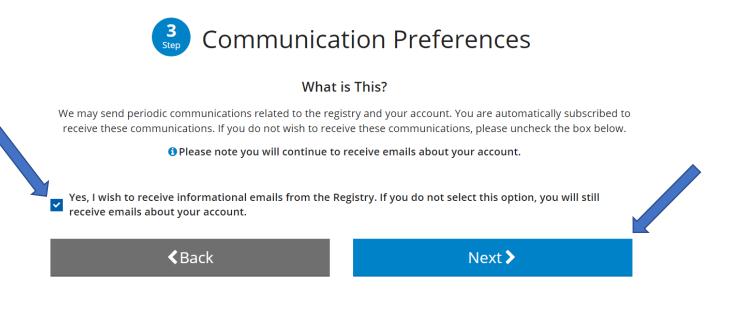
Home Address	Same as Mailing Address
Address	Apt/Suite #
Enter Address	Enter Apt/Suite #
Zip	City
Enter Zip Code	Enter City
State	County
MI	Enter County

		-		-			_	
						Require	d	
Sec	condary phone num	ber						
		-		-				
	Fax							
	1 474							
		-		-				
	enrolled member of		gnized trib		second gene	ration descen	dant of an	
re you an o nrolled me	enrolled member of		gnized trib		second gene	ration descen	dant of an	
	enrolled member of		gnized trib		second gene	ration descen	dant of an	
nrolled me	enrolled member of ember?		gnized trib		second gener	ration descen	dant of an	

2. Enter the required information and click **NEXT**.



Communication Preferences



- 1. We recommend leaving the box checked for email communications- as we only send out pertinent information.
- 2. Click NEXT.



Terms of Use



What You Need to Know About Your Data

Please review and check the box below to continue.



- 1. Read through the listed Terms of Use on this page.
- 2. Check the acknowledgment box.
- 3. Click SUBMIT.
- 4. Success! You have created your MiRegistry account.